




Place Some Doormats

Ensure a dust-free entry by strategically placing doormats at all entrances. These mats act as the first line of defense, trapping dirt and dust from shoes and preventing them from making their way into your home.

Set A No-Shoes Rule

The perfect complement for doormats. Designate an area for shoes near the entrance and encourage the family to remove their shoes when inside—you can get some flip-flops or sandals for indoor use only!






Clear The Clutter

Keep surfaces tidy and minimize unnecessary items. Clutter attracts dust and makes cleaning more challenging. Adopt a minimalist approach to home decor, creating a cleaner environment that is less prone to accumulating dust.

Keep Doors And Windows Closed Limit the entry points for dust by

keeping doors and windows
closed whenever possible. This
simple step helps prevent outdoor
pollutants and allergens from
settling indoors, maintaining a
cleaner and healthier living
space.






Clean The Vents Regularly inspect and clean air


vents throughout your home. Dust and debris can accumulate in these areas, circulating particles throughout your living space. A quick clean ensures that the air flowing into your home is as clean as possible.

This tip is too essential to pass up on it. Regular vacuuming.

Vacuum Regularly

on it. Regular vacuuming, especially on carpeted floors, is key to trapping and removing dust particles. Make it a weekly routine to ensure your floors and house stay dust-free for longer.





Air Purifier Consider adding an

Consider adding an air purifier to your living space. These devices are designed to filter out particles, including dust, from the air. An air purifier can be a valuable investment in creating a dust-free and healthier indoor environment.



20 Remarkably Easy Ways

to Create a Dust-Free Home